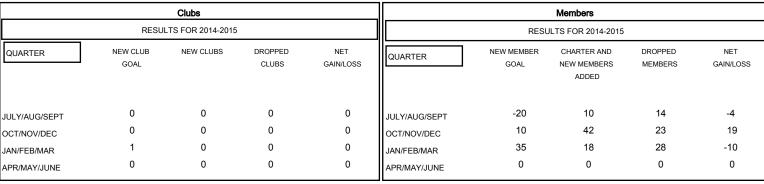


MONTHLY MEMBERSHIP PROGRESS REPORT

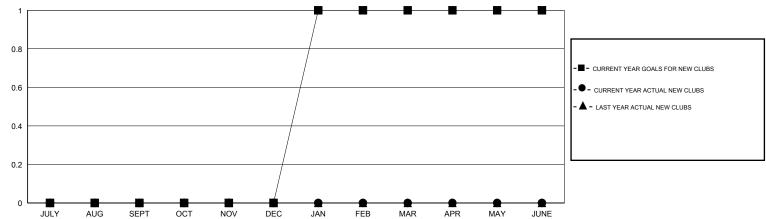
District A 5

Results as of: 2/28/2015

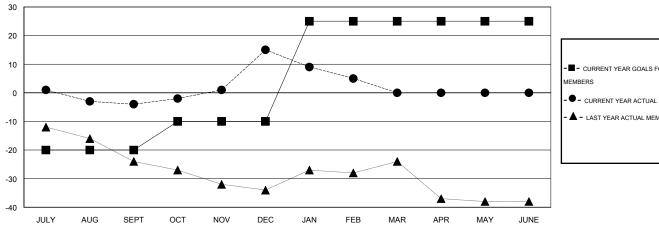
TERRY GRAHAM LOCATION ONTARIO $\mathsf{GMT}\;\mathsf{CA}\;2$



GOALS AND ACTUAL NEW CLUBS CUMULATIVE



GOALS AND ACTUAL MEMBERS CUMULATIVE



-■- CURRENT YEAR GOALS FOR NEW
MEMBERS
- ● - CURRENT YEAR ACTUAL MEMBERS
- ▲ - LAST YEAR ACTUAL MEMBERS

DROPPED CLUBS: 0	
DROPPED MEMBERS	
DECEASED	12
CLUB CANCELLED	0
OTHER	53
TOTAL	65

29 CLUBS OF 54 ADDED 1 OR MORE NEW MEMBERS	GENDER DISTRIBUTION		
NEW MEMBERS	MALE	791 (62.58%)	
	FEMALE	473 (37.42%)	
CLICK HERE FOR HEALTH	FAMILY UNIT MEMBERS		227
ASSESSMENT DATA			112

HEAD OF HOUSEHOLD NON-HEAD OF HOUSEHOLD 113

114